# S P O R T S NUTRITION

Dietary recommendations to support the health and performance of elite female match officials



















1



CHAPTER 9 P 54 Sleep CHAPTER 10 P 59 Travel

CHAPTER 8 P 47 **Menstrual Cycle** 

CHAPTER 7 P 38 **Supplements** 

- CHAPTER 6 P 29 Hydration
- CHAPTER 5 P 23 Recovery
- CHAPTER 4 P 19 Performance
- CHAPTER 3 P 12 Preparation
- CHAPTER 2 P 4 **Daily Requirements**
- CHAPTER 1 P 2 Introduction













# Introduction

#### Sports Nutrition for elite female match officials

Professional women's football has experienced a resurgence. Research led by the Union of European Football Association (UEFA) reported that there are over 1.27 million female players now registered across Europe, with growth especially prevalent in players under the age of 18. The professional game is growing in line with these findings, with the number of professional and semi-professional female players increasing by 119% over a period of five seasons (UEFA, 2016). The increased number of professional players, alongside the amplified media coverage, have been key drivers in promoting competition, and subsequent focus on performance. These advances in the professional women's game would not be possible without the corresponding development and provision of elite female match officials.

The emphasis is on the elite match official to keep pace with the evolving physical and cognitive demands of professional women's football. In response, UEFA facilitate training practices aimed at improving match official specific performance. The UEFA expert group statement on nutrition in elite football identifies that nutrition plays a valuable role in optimising performance and maintaining overall health throughout the season. Thus, appropriate nutrition practices can be integrated to support training adaptations and help the preparation, performance and recovery from matches.

The science underpinning sports nutrition is developing at a fast pace. Match officials must be attentive to new developments, as well as aware of the misinformation abundantly available. In partnership with the Gatorade Sports Science Institute (GSSI), UEFA have provided fundamental education on a 'food first' approach to supporting health and performance. This handbook is a product of this partnership, with the aim of providing practical nutrition guidelines specific to the needs of elite female match officials.

Tomeoso

**CAROLINE TARNOWSKI** 

**DR IAN ROLLO** 

**PROF. WERNER HELSEN** 

www.uefa.com/insideuefa/football-development/womens-football/ www.gssiweb.org



#### PHYSICAL AND COGNITIVE DEMANDS OF ELITE FEMALE REFEREES

# **Physical demands**



# **Cognitive demands**









Number of decisions per match:

1,612



# 



All the foods and fluids you consume provide nutrients which have specific roles in your body. Nutrients that are required in larger quantities are called macronutrients, these include carbohydrate, protein and fat. Nutrients for which daily intake is needed in smaller amounts are called micronutrients, these are vitamins and minerals. Different foods contain different quantities of macro- and micronutrients. The aim of this chapter is to provide a guide around how to structure your diet to eat sufficient quantities of a variety of foods. It will help you to meet your macro- and micronutrient requirements to support your health and performance.

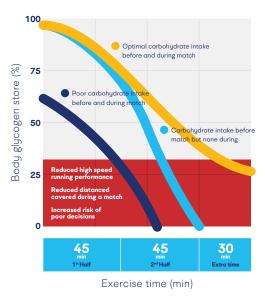
#### Carbohydrate

Carbohydrates include all the sugars and fibre in your diet. Fibre cannot be digested to provide energy but is important for your general health. It is recommended to eat 25 grams of fibre daily Fibre intake can help to promote satiety, improve gastrointestinal function and support a healthy gut microbiome. The other forms of carbohydrate are digested and absorbed to be stored or used to generate energy. Each gram of carbohydrate provides 4 kcal of energy.

Carbohydrate is stored as glycogen in the muscles and the liver and is used as the main source of energy during high intensity running. During training sessions or matches, your body will use up these glycogen stores, and sometimes they may even become depleted. When glycogen stores run low, your body will begin to fatigue and feel tired which can result in an inability to keep up with play and impaired decision making.

The glycogen stores in your body can be manipulated by both diet and exercise. Increasing your glycogen stores before exercise (by consuming carbohydrate containing foods) and providing carbohydrate during exercise can delay fatigue and improve performance during training sessions or matches.

#### Glycogen utilisation during a match



#### Serving size, carbohydrate content and fibre content of foods and drinks



Wholewheat pasta

Serving size: 180 g (cooked)

Carbohydrate: ~50 g

Fibre: ~7 g

Banana

Serving size: 1 medium

Carbohydrate: ~30 g

Fibre: ~2 g





Standard potatoes Serving size: 145 g Carbohydrate: ~26 g Fibre: ~3 g



Gatorade Thirst Quencher Serving size: 500 ml (1 bottle) Carbohydrate: ~30 g Fibre: 0 g



Oats Serving size: 50 g (uncooked) Carbohydrate: ~30 g Fibre: ~4 g **Couscous** Serving size: 150 g (cooked) Carbohydrate: ~56 g Fibre: ~5 g



Brown rice Serving size: 180 g (cooked) Carbohydrate: ~46 g Fibre: ~3 g



Wholemeal bread Serving size: 80 g (2 slices) Carbohydrate: ~30 g Fibre: ~5 g



#### Daily carbohydrate recommendations

The recommended amount of carbohydrate to eat per day can be calculated based on your body mass (BM) and is dependent upon the intensity, duration and type of exercise being performed. The aim is to ensure you eat sufficient carbohydrate to support your working muscles, central nervous system and other body processes.

#### Daily carbohydrate intake recommendations



(e.g., 1 hour per day)



Moderate-high intensity exercise (e.g., 1-3 hours per day) or match dau

g/kg BM/day

Your carbohydrate intake recommendations will differ between a rest day and a match day. The recommendations also allow for individual goals. for example performance or body mass loss. To the left, you can see an overview of daily carbohydrate recommendations dependent on the exercise you are to complete. The table below shows how the recommendations may differ depending on the phase of the season.

#### Carbohydrate periodisation/ weight management

The amount of carbohydrate within your meals can easily be altered on a daily basis to help meet your carbohydrate recommendations. This can also help with weight management. Use the information on the next page to help you alter your carbohydrate intake depending on the exercise you are completing. This is also known as carbohydrate periodisation.

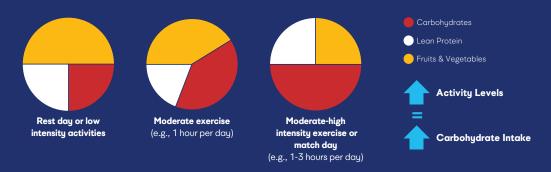
# Daily carbohydrate intake recommendations throughout the season

The range accounts for individual goals

Phase of training	Goals	Suggested daily carbohydrate range (g/kg BM)
Pre-season training	Increase aerobic and anaerobic fitness Increase / maximise strength, speed, power for performance and injury prevention Increase lean mass / reduce fat mass	4-8
In-season training	To maintain aerobic / anaerobic fitness To maintain strength, power, speed To maintain lean body mass	3-8
In-season training (congested fixture periods)	Restore muscle function as quickly as possible Promote glycogen resynthesis Alleviate mental fatigue	6-8
Off-season training	To minimise the loss of aerobic and anaerobic capacity To minimise decrements in strength, power, speed To minimise decreases in lean mass and increases in fat mass	<4



How to periodise carbohydrate intake based on activity levels



#### Examples of how to increase carbohydrate intake to meet the recommendations

g/kg BM/day	Breakfast	Lunch	Dinner
<b>a</b> 3-5	bowl of porridge with berries	chicken salad and a banana	fish with roasted vegetables
<b>5-7</b>	+ a banana	+ bread rolls	+ a rice based salad
<b>∞ 6-8</b>	+ plus yogurt and granola	+ a side of potatoes	+ a large glass of orange juice



#### Protein

Proteins are composed of amino acids, which are used as the building blocks for growth and repair, helping you to adapt to the demands of training and matches. Each gram of protein provides 4 kcal of energy. Amino acids are classified into two groups: essential and non-essential. Non-essential amino acids are produced by your body, however essential amino acids (EAAs) are not which means it is important to consume them in your diet. Foods which contain all of the EAAs are known as 'complete' dietary proteins. Examples include: dairy, red meat, fish, poultry, soy and guinoa. If you are following a vegan or vegetarian diet, protein sources can be combined, such as rice and beans. to provide all EAAs.

#### Timing of protein intake throughout the day



Signifies when protein (~20-30 grams) should be consumed

#### Serving size and protein content of foods



0% Fat Greek Yogurt Serving size: 200 g Protein: ~21 g



Chicken breast Serving size: 100 g (1 breast)



Chickpeas Serving size: 120 g (½ can) Protein: ~10 g



Protein: ~7 g



Egg Serving size: 2 medium Protein: ~13 g



Whey protein isolate Serving size: 30 g Protein: ~25 g



Serving size: 100 g (1 fillet) Protein: ~23 g



**Tinned tuna** Serving size: 60 g Protein: ~15 g



Soybean Serving size: 100 g Protein: ~15 g

#### **Daily protein recommendations**

As a match official, you require protein to support adaptation and muscle repair in response to training and matches. The recommended daily intake is between 1.2-2.0 grams of protein per kg of your body mass. Protein intake should be regularly (every 3-4 hours) and evenly (~4-6 portions) distributed throughout the day (i.e. in meals and snacks), in combination with appropriate quantities of other macro- and micronutrients. As a guide, each meal/snack should contain roughly 20-30 grams of protein (see above). In addition, consuming 30-40 grams of protein before sleep can aid with overnight recovery.

Daily protein intake

1.2-2.0 g/kg BM/day For a 70kg match official 84-140g



#### Fat

Fats are an essential macronutrient within your diet because they are important for health and optimal functioning of your body. Each gram of fat provides 9 kcal of energy. Dietary fats can be divided into three categories: saturated, monounsaturated and polyunsaturated. Most fat sources contain both saturated and unsaturated fatty acids, but in different amounts. Below you can see examples of saturated and unsaturated fat sources. Foods with high unsaturated fat content are considered to be healthier than high saturated fat foods. Excess consumption of foods high in saturated fats can raise cholesterol which can increase the risk of negative health consequences. In addition, a high fat intake can increase the risk of accumulating excess body fat which may not be favourable to match official performance.

#### Dietary sources of fat



#### **Omega-3 fatty acids**

Omega-3 fatty acids are a type of polyunsaturated fat. They are classified as essential which means that they cannot be made by your body, and so you must consume them in your diet. These boxes show examples of dietary sources. Omega-3 fatty acids may also have benefits on exercise recovery and the maintenance of muscle mass during injury.





#### Non-fish alternatives



#### Vitamins and minerals

Vitamins, minerals and trace minerals are known as micronutrients. They are essential for many bodily processes to help maintain health and performance. Vitamins aid growth and development, and are also essential for some metabolic reactions. Although some vitamins are involved in energy pathways, they are not direct providers of energy. Most vitamins are required to be obtained from the diet because the body cannot produce them in large amounts, with the exception of vitamin D which can be made from sunlight and dietary sources. If you are consuming a well-balanced and varied diet to meet the demands of exercise, it is likely that you are consuming enough vitamins and minerals through dietary sources. Exceptions may be if you are following a restricted or low calorie diet, or if you are vegan or vegetarian. In some circumstances, dietary supplementation of vitamins and minerals may be required. In this circumstance please follow the guidelines on dietary supplementation in Chapter 7.



# Vitamin A

Helps with vision and fighting infection

Food source(s): Seafood, orange and green vegetables i.e., carrot and spinach



# Vitamin C

Important for bones, skin, muscle growth and immune function

Food source(s): Fruit and vegetables



#### Vitamin D

Maintains bone strength and important for the nervous system

**Food source(s):** Fish (i.e., salmon and mackerel), egg yolk

Also obtained through sunlight (see Chapter 7)



#### Vitamin E

An antioxidant important in protecting against cell damage

Food source(s): Sunflower seeds, nuts, vegetable oil, broccoli

#### Key references:

Burke, L. M. (2003). The IOC consensus on sports nutrition 2003: new guidelines for nutrition for athletes. Int J Sport Nutr Exerc Metab 13(4): 549-552

Collins J et al. UEFA expert group statement on nutrition in elite football. Current evidence to inform practical recommendations and guide future research. British Journal of Sports Medicine 2021;55:416.

Loucks, A. B. (2004). Energy balance and body composition in sports and exercise. J Sports Sci 22(1): 1-14.

Meyer, N. L., J. Sundgot-Borgen, T. G. Lohman, T. R. Ackland, A. D. Stewart, R. J. Maughan, S. Smith & W. Muller (2013). Body composition for health and performance: a survey of body composition assessment practice carried out by the Ad Hoc Research Working Group on Body Composition, Health and Performance under the auspices of the IOC Medical Commission. Br J Sports Med 47/16b. 1044-1055.

Thomas, D. T., K. A. Erdman and L. M. Burke (2016). "Position of the Academy of Nutrition and Dietetics, Dietitians of Canada, and the American College of Sports Medicine: Nutrition and Athletic Performance." J Acad Nutr Diet 116(3): 501-528.

#### Daily nutrition requirements:

Carbohydrate: https://www.gssiweb.org/en/sports-science-exchange/All/carbohydrate

Protein: https://www.gssiweb.org/en/sports-science-exchange/All/protein

Body composition: https://www.gssiweb.org/en/sports-science-exchange/All/body-composition

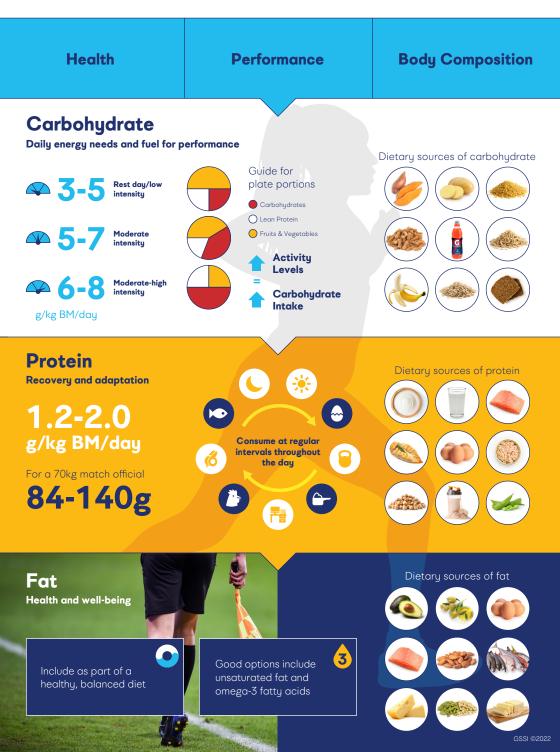
Health: https://www.gssiweb.org/en/sports-science-exchange/All/athlete-health

#### Resources:

Recovery: https://performancepartner.gatorade.com/



# DAILY NUTRITION REQUIREMENTS







Good nutrition preparation will help you to perform at your best whilst either officiating a match or completing a training session. It is equally as important to know which foods to ingest before exercise, as it is to know which foods to limit. Your nutrition strategies should be developed to suit you, and be practiced regularly. Consistency in your diet will help incorporate recommendations into your individual routine. This chapter aims to provide you with the confidence in finding nutrition and hydration choices that work for you, that will benefit your performance helping you to feel "ready" at kick-off. Preparing your sports nutrition for a match should be as important as preparing the rest of your match day equipment.



This chapter will explain key nutrition considerations to help you prepare optimally for high intensity or prolonged training sessions, and matches.







Focused Confident Ready

# Nutrition preparation

# Kick-off ready

#### **3-4 hours before high** intensity or prolonged training, or a match



During high intensity or prolonged training or during a match, your main fuel (energy) source comes from carbohydrates. Therefore, it is recommended that 3-4 hours before a training session or match, you consume a meal containing 2 grams of carbohydrate per kilogram of your body mass. This is to ensure that you begin your training session/match with adequate muscle energy stores. For example, if you weigh 65 kilograms, you would need to consume 130 grams of carbohydrate in your pre-exercise meal. Below you can see the carbohydrate content of different items. You can tailor these recommendations to suit your individual needs and preferences.

#### Serving size and carbohydrate content of foods





Wholemeal bread

Carbohydrate: ~30 g

Serving size: 80 g (2 slices)







Serving size: 145 g

Banana Serving size: 1 medium Carbohydrate: ~30 g



Couscous (cooked) Serving size: 150 g Carbohydrate: ~56 g



(uncooked) Serving size: 100 g Carbohydrate: ~60 g





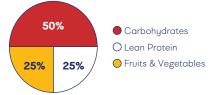
# Carbohydrate

#### **3-4 hours prior to a training session/match:**

\_\_\_\_\_ body mass (kg) \* 2 g = \_\_\_\_\_ g

In practical terms, your pre-training/match meal should have at least one source of good quality carbohydrate, which is a significant part (aim for at least 50%) of your meal. Some ideas for pre-training/ match meals using this principle can be seen below:

#### Guide for plate portion



#### Example pre-training/match meal options



Jacket potatoes with topping and small salad



Rice with fish and vegetables



garlic bread and vegetables



and small salad

# Within 60 minutes before training/match



Prior to a training session or match, you may wish to consume an additional source of carbohydrate within the 60 minutes beforehand. For example, on a match day, this might be just before or just after the warm-up. This intake of carbohydrate helps preserve the stores of energy in your body as you begin to exercise. You should aim to consume ~30 grams of easily digestible carbohydrates. Examples are shown below. Whichever source of carbohydrate you choose, make sure you practice it in training first.

# Snacks containing ~30g of carbohydrate





# Foods to limit/avoid

# High Fat

Eating high fat foods prior to a training session or match may cause stomach discomfort because fat slows the rate at which food is emptied from your stomach. Try to limit the amount of high fat food items in your pretraining/match meal e.g., processed meats, fried foods, creamy sauces, cheese and pastries.

#### High Fibre:

Consuming too much fibre prior to a training session or match may also cause stomach discomfort during exercise (e.g., bloating, gas, abdominal pain) in some, but not all, match officials. This is because fibre takes a long time to digest, which means it may still be sat in your stomach as you commence a training session or match.

If you experience the symptoms listed above when beginning a training session or match, swapping these foods for lower fibre alternatives (e.g., white bread/pasta/rice) in your pre-training/match meal may help to alleviate symptoms.

It is important to note that fibre is a very important part of your diet (see Chapter 2). Therefore even if you experience symptoms during exercise, it should only be reduced strategically around training sessions and matches, and not eliminated entirely from your diet.

#### Hydration

To ensure that you begin training sessions and matches hydrated, please see the 'Before exercise' section in Chapter 6. In short, you should slowly drink ~5–7 mL of fluid per kg of your body mass with your pre-exercise meal. If no urine is produced, or if your urine is dark or highly concentrated, slowly drink more fluid (~3–5 mL per kg of your body mass) about 2 hours beforehand.

# Fluid

# 4 hours prior to exercise, alongside meal:

body mass (kg) * 5 mL = r	nL
то	
body mass (kg) * 7 mL = r	nL
2 hours prior to exercise:	
(if needed, i.e., if urine is low in volume and dark in col	our)
body mass (kg) * 3 mL = r	nL

**TO** \_\_\_ body mass (kg) \* 5 mL = \_\_\_\_\_mL

# Examples of foods high in fibre



# EATERATE STATE

#### Caffeine

If used appropriately, caffeine can enhance performance by reducing perceptions of effort, maintaining exercise intensity, enhancing repeated sprint performance and improving cognitive function. Whilst its impact has not been directly researched in football match officials, it is reasonable to recommend consuming caffeine prior to officiating due to its potential benefits on both physical and cognitive performance.

Caffeine intake is recommended in milligrams per kg of your body weight. Match officials may benefit from lower doses equivalent to 1-2 mg per kg of body weight, consumed approximately 45-60 minutes prior to a training session or match. Higher doses are 3 mg of caffeine per kg of body mass. However, consuming too much caffeine can have adverse effects (e.g., headaches, anxiety, confusion, irritability) which could impact your performance as a match official. If you choose to ingest caffeine before matches, start by ingesting a low amount (e.g., ~1 mg per kg of body mass) prior to a training session and evaluate your responses (both physically and cognitively). Increase the dose in small increments until you find what works for you. Once you have done this, you could then consider using it prior to a match.

#### Caffeine

# ~45-60 minutes prior to a training session / match:

 body mass (kg) * 1 mg =	mg
 body mass (kg) * 2 mg =	mg

There are various ways in which caffeine can be consumed. Coffee is a convenient and appetising option. It can be difficult to know the caffeine content of coffee because many factors influence this including the brewing method, the type of bean and the quantity of coffee grounds used. Caffeinated sports nutrition products (e.g., tablets, gums or gels) will state the caffeine content on the packet, and therefore you will know the exact amount that you are consuming. If you are using caffeinated gum, this can be ingested immediately before exercise. However, please make sure you take out and dispose of gum before beginning exercise.

If you choose to use caffeine prior to a match, please consider the time of kick-off. Following intake, caffeine will remain in your system for at least 3-5 hours, which can have an impact on your sleep. Therefore if it is a late kick-off, you may want to consider adjusting your caffeine intake. Consuming caffeine in the 45-60 mins before exercise is optimal, however consuming it further away from exercise will still have benefits too.

#### Examples of dietary caffeine sources



Coffee



Caffeine tablets





Sports gel containing caffeine



#### Nutrition preparation pre-match

Preparing your sports nutrition for the match should be as important as the rest of your match day equipment. The information below provides some practical tips to ensure that you are "kick-off ready".

# Kit bag

#### prepare evening prior to the game



- Drinks bottle
- Sports beverage
- Pre-game and half-time fuel
- Snack bars/fruit
- Recovery options
- Caffeine (drinks flask or caffeine tablets, gum etc)
- Carbohydrate rich bars in case food options are not appropriate when travelling

# **Pre-match meal**

#### If preparing at home:

- Prepare serving size as suggested (this will also help you to visualise your needs for other occasions when you are travelling)
- Prepare multiple servings and freeze for other occasions
- Aim to have at least 2-3 pre-match options to avoid boredom
- Plan your shopping in advance so that appropriate food is available

#### If travelling:

- Where possible, check that food is available at the venue or hotel
- Check local cuisine and avoid any 'new' foods
   before a match
- Be mindful of your individual needs and how you can meet these
- Check if local tap water can be drank (if it can't then buy bottled water/fill your drinks bottle in advance)
- See Chapter 10 for more tips

#### Key references:

Ali, A., J. O'Donnell, A. Foskett & K. Rutherfurd-Markwick (2016a). The influence of caffeine ingestion on strength and power performance in female team-sport players. J Int Soc Sports Nutr 13: 46.

Collins J et al. UEFA expert group statement on nutrition in elite football. Current evidence to inform practical recommendations and guide future research. British Journal of Sports Medicine 2021;55:416.

Impey, S. G., K. M. Hammond, S. O. Shepherd, A. P. Sharples, C. Stewart, M. Limb, K. Smith, A. Philp, S. Jeromson, D. L. Hamilton, G. L. Close & J. P. Morton (2016). Fuel for the work required: a practical approach to amalgamating train-low paradigms for endurance athletes. Physiol Rep 4(10).

King, M. A., I. Rollo & L. B. Baker (2021). Nutritional considerations to counteract gastrointestinal permeability during exertional heat stress. J Appl Physiol (1985) 130(6): 1754-1765.

Williams, C. & Rollo, I (2015). Carbohydrate Nutrition and Team Sport Performance. Sports Med. 2015;45 Suppl 1:S13-S22.

Pre-exercise nutrition: https://www.gssiweb.org/en/sports-science-exchange/All/carbohydrate

#### Resources:

Pre-exercise nutrition: https://performancepartner.gatorade.com/



# PREPARATION



- Caffeine (drinks flask or caffeine tablets, gum etc)
- Carbohydrate rich bars in case food options are not appropriate when travelling





# PERFORMANCE

Nutrition guidelines to maintain physical and cognitive performance during a match. Modify to your individual needs and preferences.



Ī

IMPORTANT

Modify your fluid intake depending on weather conditions.

🔶 temperature = 🔶 sweat rate = 🔶 fluid requirements

Use Gx patch and sweat rate calculations to help understand individual fluid needs in different weather conditions.



Sip on fluids during breaks in play. Do not share drinks bottles with players or other match officials.





**Practice match day fuelling strategies during training sessions.** (At least 2-3 weeks before competition).

Build up to the recommendations, your gut will adapt.

×

\*See the next page for 30g carbohydrate options

Experiment with different options.



# PERFORMANCE

# ~30g

Aim to ingest ~30 g of carbohydrate before the match and at half-time. This strategy helps preserve your store of energy and maintain your performance until the end of the match. The options below all provide ~30 g, however they can be mixed and matched to meet the 30 g target e.g.,  $\frac{1}{2}$  sports drink +  $\frac{1}{2}$  banana.







Cereal bar

(Check carbohydrate content)



Combine your carbohydrate intake with your individual fluid requirements. This is why sports drinks are a good option because they provide both fluid and carbohydrate.







The use of recovery strategies after training sessions and matches will help your body to be ready to go again before your next bout of exercise. From a nutrition perspective, there are three important recovery factors to focus on: refuelling your energy (carbohydrate) stores, repairing your muscles, and rehydrating your body. These nutrition strategies will compliment and maximise the benefits from the other recovery modalities such as foam rolling, ice baths, sleep, compression garments and massage.

Consistency in your recovery after training sessions and matches will be beneficial to your overall health and performance as a match official. This chapter will explain key nutrition considerations to optimise and speed up your recovery after training sessions and matches. It is important to note that recovery strategies are especially important during periods of fixture congestion, during heavy training blocks and during tournaments such as the Women's European Championships.

#### **Recovery strategies**



The three key priorities to optimise your recovery from a nutrition perspective are: (1) Refuel, (2) Repair and (3) Rehydrate. You can remember these as the '3 R's'. Each are explained in detail below.



#### **Refuel → Carbohydrate**

During a training session or a match, your body will use glycogen (carbohydrate) stores for energy. Your glycogen stores will reduce during exercise and therefore they need to be replenished afterwards. This can be achieved by eating carbohydrate rich foods (see Chapter 1). This will 'refill' your glycogen stores for when your next training session or match begins. It can take up to ~24 hours to fully replenish your glycogen stores after a training session/match, depending on the intensity and duration, which



influences how low your glycogen stores become.

Ideally, you should consume a snack containing carbohydrate after finishing your training session or match, within 30 minutes if possible. Following this, you should aim eat a meal which contains carbohydrate (see below for examples), ideally within ~2 hours. If you are required to perform again in the 48-72 hours after a match or high intensity and/or long duration training sessions, aim to increase your daily carbohydrate intake as directed in Chapter 1.

#### High carbohydrate snacks for immediately after exercise



#### Repair > Protein

Following a training session or match, your muscles need to repair and remodel to help you to adapt to the demands of exercise. Consuming protein after training sessions or matches helps your muscles to rebuild and repair (also known as muscle protein synthesis). To maximise muscle repair and adaptation after a training session or match, you should aim to consume approximately 20-30 grams of protein at regular intervals (i.e., every couple of hours). Following a training session or match, you can do this by having:

- High protein snack (alongside your high carbohydrate snack) soon afterwards
- Meal high in protein (and carbohydrate) ~2 hours afterwards (see below for examples)
- Ensure that you incorporate protein rich foods into your meals for 24 hours afterwards

#### Examples of 20-30g of protein







1 fillet of fish









1 pint of cow's or

soya milk



150g of soybeans



protein powder

#### Example recovery meals



Pasta with sauce Carbohydrate: Pasta Protein: Meat in the sauce e.g., beef mince or chicken



Rice/noodle based stir fry Carbohydrate: Rice/noodles Protein: Meat, tofu or fish in the stir fry



**Jacket potatoes with filling** Carbohydrate: Potato Protein: Filling e.g., tuna, beans, chicken



Sandwiches with filling Carbohydrate: Bread Protein: Filling e.g., lean meat, egg, tuna



You may wish to use protein powder during recovery from training sessions or matches. Use those that contain whey or soy protein wherever possible, because they are considered a 'complete' source of protein.

Sleep is often an under-utilised recovery occasion. Consuming protein before going to sleep is beneficial for overnight recovery.

For example:







Bowl of yogurt

Cottage cheese on crackers

#### **Practical considerations**

A common method to meet all recovery requirements is to consume a protein shake (ideally made with milk) or smoothie after exercise. These are good options because they contain the fluid, protein and carbohydrates to kick start your recovery in one go. Milk and chocolate milk are also good options for post-exercise recovery beverages for the same reason. If you have the resources, prepare a smoothie beforehand or buy a ready to drink beverage to take with you and ingest after your training session or match.



Sports drinks contain fluid and carbohydrate to help you begin rehydrating and refuelling, and they also contain electrolytes which help to retain the fluid you drink. Sports drinks are designed to pass quickly from the stomach into the body so they are a good option post-exercise. Beverages often provide a convenient option as they can be easier to sip on at your own pace if you do not have the appetite for food.

#### **Rehydrate** Fluids

Rehydration is an important part of the recovery process in order to replace fluid lost during exercise. The aim is to completely replace fluid and electrolyte losses prior to the start of the next training session or match. You can obtain personalised post-exercise fluid requirements by using the Gx patch, or by using the guidelines set out in Chapter 6. In summary, begin to rehydrate immediately after exercise by sipping on water, a sports drink or a protein shake.

In most situations, normal eating and drinking practices will replace water and sodium that has been lost. However, if dehydration is severe (>5% of body mass) or if rapid rehydration is needed (< 24 hours before next training session or match), it is recommended to drink 1.5 L of fluid for each 1 kg of body mass lost.

For full recommendations and detailed information, see Chapter 6.

It is important to recognise that it is natural not to feel hungry after exercise. A lack of appetite after a match is however a barrier to meeting nutrition recommendations to support your recovery. If this is an issue, there are strategies you can use to ensure that you still recover. After exercise, sip on fluids and do not be in a hurry or feel pressure to begin eating. You can wait 10-20 minutes after the exercise has finished for the blood to be redistributed from the exercising muscles to the gut before starting your recovery food or beverage. Do not be in a hurry or feel pressure to begin eating.

These guidelines are to "optimise" and "speed up" your recovery. The need to recover quickly depends on when you are next required to perform. In usual circumstances there is plenty of time to refuel, repair and rehydrate in the days prior to your next match so you will be ready to perform at your best again.





Mix and match the ingredients to create a smoothie which contains carbohydrate, protein and fluid... the perfect post training session/match recovery snack!





- Protein powder
- Milk powder
- Yoghurt



- Fruits: Banana, apple, mango, pineapple, orange, strawberry, cherries, blueberries
- Honey
- Frozen fruit
- Dried fruits

#### Fluid base

- Water
- Fruit juices (adds carbohydrate)
- Milk (adds protein)
- Soy milk (adds protein)
- Almond milk
- Oat milk

#### Match day recovery timeline

General recovery strategies		eneral recovery strategies	Nutrition recovery strategies	
МАТСН ДАУ 🔞		<b>Compression garments</b> <b>Sleep</b> Use strategies in Chapter 9 to improve sleep quantity and quality after a match	<ul> <li>Within 30 min afterwards</li> <li>Snack high in carbohydrate and protein</li> <li>Within ~2 hours afterwards</li> <li>Meal high in carbohydrate and protein</li> <li>Rehydrate post-game with fluids</li> <li>Milk based drinks, a protein shake or a sports drink are good options</li> </ul>	
матсн рау 🚷 🕇		Foam rolling and stretching Massage/physio treatment (if required) Active/gym recovery Bath/jacuzzi/sauna/contrast therapy	Ensure meals contain sufficient and high quality carbohydrate and protein sources Continue to rehydrate with fluids Sip on fluid and monitor hydration status	

#### Key references:

Collins J et al. UEFA expert group statement on nutrition in elite football. Current evidence to inform practical recommendations and guide future research. British Journal of Sports Medicine 2021;55:416.

Heaton LE, Davis JK, Rawson ES, et al. Selected In-Season Nutritional Strategies to Enhance Recovery for Team Sport Athletes: A Practical Overview. Sports Med. 2017;47(11):2201-2218.

Phillips, S. M. & L. J. Van Loon (2011). Dietary protein for athletes: from requirements to optimum adaptation. J Sports Sci 29 Suppl 1: S29-38.

Tipton, K. D. (2015). Nutritional Support for Exercise-Induced Injuries. Sports Med 45 Suppl 1: S93-104

Trommelen, J. & L. J. van Loon (2016). Pre-Sleep Protein Ingestion to Improve the Skeletal Muscle Adaptive Response to Exercise Training. Nutrients 8(12).

Snijders, T., J. Trommelen, I. W. K. Kouw, A. M. Holwerda, L. B. Verdijk & L. J. C. van Loon (2019). The Impact of Pre-sleep Protein Ingestion on the Skeletal Muscle Adaptive Response to Exercise in Humans: An Update. Front Nutr 6: 17.

#### Resources:

Recovery: https://www.gssiweb.org/en/sports-science-exchange/All/recovery



# RECOVERY



Supported by additional strategies













Your body is approximately 60% water. The water in your body is critical for many processes such as regulating your blood volume and blood pressure. Without water you would not be able to transport oxygen and nutrients to your brain and working muscles.

Another important role of water is to regulate your body temperature. Your muscles generate heat when you exercise which causes your body temperature to rise. In response, you sweat to dissipate body heat. The evaporation of sweat from the surface of your skin is the primary mechanism which cools your body. Thus sweating is important to prevent sharp rises in core body temperature, which could lead to reduced performance and premature fatigue.

Sweat losses can be large, particularly during high intensity training or when refereeing matches in warm conditions. When fluid intake is less than sweat losses, a body water deficit, or dehydration occurs. Both referees and assistants can experience dehydration during a match. However, fluid losses will be greater when refereeing due to the greater distances covered.



Approximately 60% of body mass is water

Dehydration (>2%) has been found to impair aerobic performance, and thus your ability to keep up with play. Importantly, dehydration (>2%-3%) is associated with impaired cognitive performance, mood, vigilance-related attention as well as mental "readiness". Thus impacting key domains relevant to decision making and successful match official performance.

The purpose of this chapter is to provide a guide to inform daily fluid requirements. Fluid recommendations for training and matches will be provided as well as tools to monitor your own fluid losses during exercise.

# Factors that affect sweat rate







Temperature





#### **Daily fluid requirements**

Normal hydration is typically maintained through habitual eating and drinking practices. Your body has superb biological controls which determine how much fluid you retain or pass as urine. However, your fluid requirements are individual and will depend on a variety of factors, including body size/composition, personal sweat rate, daily life demands and environmental conditions. Importantly, exercise can disrupt your fluid balance. Fluid requirements will be increased as the exercise

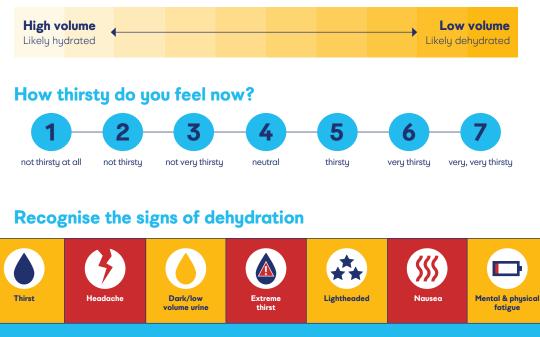
intensity, exercise duration or external temperature increases. It is common for people who exercise to not fully rehydrate afterwards, which can negatively influence future physical and cognitive performance. Therefore, it is recommended that you monitor your own hydration status, recognise the signs of dehydration and adjust your fluid intake depending on your needs.



#### Daily monitoring of hydration

Indicators of your hydration status include body weight, urine and thirst. Morning nude body weight can be a useful indicator of hydration status. Normal morning body weight can be established by regular measurements over a duration of several days. This may be particularly useful during tournaments. If body weight has decreased by more than 1% the morning after a match, this is likely a consequence of changes in body water. This change could be accompanied by a dark urine colour, low urine volume and feelings of thirst. Therefore, you can monitor your urine colour, urine volume and how thirsty you feel and use these as indicators of hydration status. Fluid intake can then be adjusted accordingly.

#### Urine colour chart



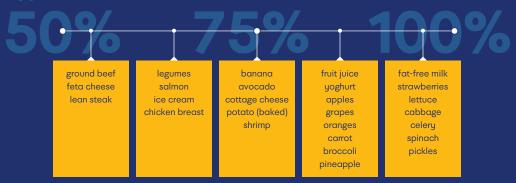
#### Daily fluid intake

All foods and fluids contribute to your daily fluid intake. It is recommended to drink with meals to help the retention of the fluid consumed. Most beverages contain >85% water. All beverages will contribute to your fluid intake, including tea and coffee. The small diuretic effect of caffeine, will not offset the overall fluid gain achieved by consuming the drink. However, some drinks are better suited for different occasions. For example, fizzy or highly concentrated drinks are not recommended before or during exercise as they increase the risk of gastrointestinal complaint. It is recommended not to consume caffeinated drinks late in the evening as they may impact your sleep. A list of drinks and general guidance is provided on the next page.



HYDRATION

# Approximate water content of foods



#### General advice around common beverages

Common beverages	General advice	
Water: Still or sparkling	Drink water with all meals. Keep a drinks bottle close to you throughout the day. Drink 5-7 ml of water per kg of body mass with meals around 4 hours before the start of a match.	
Milk: Skimmed, whole	Avoid close to the start of exercise. Good option as a post-exercise recovery beverage (see Chapter 5).	
Sports drink	Good choice for before, during and after intense or prolonged exercise (e.g., training sessions and matches). Practice intake during training sessions. Sports drinks containing carbohydrate are not necessary for low intensity or short duration (<60 min) exercise.	
Fruit juices	Do not consume too close to exercise or during exercise as they increase the risk of stomach upset.	
Colas: Pepsi/Pepsi Max	Enjoy on social occasions. Avoid close to exercise and late in the evening. Zero sugar options recommended if body composition is a priority.	
Tea (hot/iced), Coffee	Consider coffee 1 hour before matches to support performance. Avoid after meal time occasions because caffeine can inhibit iron absorption. Avoid late at night because it may negatively impact sleep (see Chapter 9).	
Energy drinks (caffeinated, high sugar)	Avoid drinking late in the evening because they may disturb sleep. Do not over consume. May be considered in the hour before exercise.	
Protein recovery shakes	Ingest post-exercise to maximise adaptive response to training and matches. Contributes to fluid, electrolyte and muscle recovery.	
Alcohol	Enjoy responsibly. Avoid on days prior to matches and when recovering between matches.	

#### Hydration during training sessions and matches

#### **Before exercise**

Fluid intake before training sessions and matches is important in determining how well hydrated you are before exercise. The aim is to begin exercise hydrated but avoid feeling bloated or that you constantly require the toilet. As a guide, slowly drink beverages (~5–7 mL per kg of your body mass) around 4 hours before the start of a training session or match (see page 34). This should be combined with your "pre-match meal" to support your performance. This should allow time



for the body to absorb the fluid required and pass out any excess. If no urine is produced, or your urine is dark or highly concentrated, slowly drink more fluid (~3–5 mL per kg of your body mass) about 2 hours before the event. Drinking beverages that contain sodium (such as sports drinks) and/or with small amounts of salted snacks or sodium-containing foods will help your body retain the consumed fluids.

# The Women's EURO 2022 will be played in temperate to warm conditions.



#### Leigh Sports Village

- Capacity: 12,000
- Wigan & Leigh
- 13-19 °C

#### Manchester City Academy Stadium

- Capacity: 7,000
- Manchester
- 13-21 °C

#### **Old Trafford**

- Capacity: 73,000
- Manchester
- 13-21 °C

#### **New York Stadium**

- Capacity: 12,000
- Rotherham
- 13-22 °C

#### Bramall Lane

- Capacity: 30,000
- Sheffield
- 13-21 °C

#### **MK Dons FC**

- Capacity: 30,000
- Milton Keynes
- 16-22 °C

#### **Brentford Community**

- Capacity: 17,000
- London
- 14-23 °C

#### Wembley Stadium

- Capacity: 90,000
- London
- 14-23 °C

#### Brighton & Hove Albion FC

- Capacity: 30,000
- Brighton & Hove
- 14-20 °C

#### St. Mary's Stadium

- Capacity: 32,000
- Southampton
- 13-22 °C

#### **During exercise**

Acute changes in body mass over the course of exercise can be used to measure fluid lost as a consequence of sweating. It is recommended to measure pre- and post-exercise body mass (in minimal dry clothing or nude, if possible) to calculate your sweat losses during training and matches of various intensities, durations, and environmental conditions. The boxes on the next page will help you to do this. The more you repeat this process, the better profile you can create to build your individual drinking plan.

# 1 kg of body mass loss = 1 litre of fluid loss





The aim is to avoid a significant body mass deficit (i.e., more than 2%). However, it is also strongly recommended that you avoid any body mass gain. If this occurs you are drinking too much during exercise and your fluid intake should be reduced accordingly.

Your sweat also contains sodium. The sodium content of sweat and corresponding losses during exercise vary depending on the individual. During exercise, consuming a beverage with sodium (such as a sports drink) helps replace sweat sodium losses and also stimulates thirst. Sports drinks also contain carbohydrate which help the uptake of fluid in the gut and support your physical and cognitive performance during a match.

During a match, your opportunity to drink is often limited to half-time. Make the most of opportunities during breaks in play to sip on fluids. Prepare your individual drinks bottle in advance and do not share bottles with colleagues or players to reduce the risk of passing inflections.

# Fluid

#### Sweat rate calculator:

To calculate your sweat rate, follow all of the steps. Knowing your sweat rate will inform your fluid intake recommendations during exercise.

#### Step 1: Calculate sweat loss





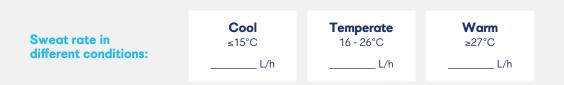


### **Step 2: Exercise time**

hrs

## Step 3: Calculate sweat rate

(Sweat loss\_\_\_\_\_L) /\_\_\_\_hrs = \_\_\_\_\_L/h



#### Gx

The Gx patch measures your sweat rate and sweat composition. Thus, the Gx patch removes the need to weigh in and out after exercise. In addition, recommendations are provided for fluid intake once the patch has been scanned.

#### Gx sweat patch instructions:



### Apply

- Clean inner left forearm (ideally using an alcohol wipe).
- Let the area dry for 30 seconds.
- Apply the patch to your inner left forearm, 2-3 inches below your elbow crease with the "G" facing towards you.

# Train / Referee

- Wear the patch during a single training session (e.g., running or strength training, not both), or a match. During a match, if the orange channel is over half full at half-time, scan the patch and then apply a second patch for the second half.
- The orange channel will fill with sweat. Do not let it fill completely.



#### Scan

Scan the patch immediately after exercise (not after cooling down) in a well-lit area, whilst the patch is still on your arm. Make sure it scans completely before removing the patch.

#### After exercise

Rehydration is an important part of the post-exercise recovery process. By using the Gx patch, or weighing in and out after exercise, you can calculate your fluid requirements. The aim is to completely replace fluid and electrolyte losses prior to the start of the next training session or match. After exercise, sip on water or sports drinks. Allow 10-15 min for blood to be redistributed from the exercising muscle to the gut before ingesting food or protein shakes. In most situations, water and sodium can be replaced within normal eating and drinking practices with no urgency. Drinking a beverage with sodium or eating sodium-containing snacks/foods helps replace sweat sodium losses, stimulate thirst and retain the ingested fluids. You should aim to drink 120-150% of fluid losses after exercise. You can see how to calculate this on the next page.



#### HYDRATION

However, if dehydration is severe (>5% of body mass) or rapid rehydration is needed (< 24 h before next training session or match) the recommendation is to drink 1.5 L of fluid for each 1 kg of body mass loss.

The replacement of fluid and sodium should be combined with your other recovery priorities. Therefore, you should also consume carbohydrate and protein, either within fluid (e.g., shakes) or within postexercise meals to replenish depleted energy stores and promote muscle adaptation.

### Calculating post-exercise fluid requirements



Red = Example

#### Key references:

Cheuvront, S. N., R. W. Kenefick, S. J. Montain & M. N. Sawka (2010). Mechanisms of aerobic performance impairment with heat stress and dehydration. J Appl Physiol (1985) 109(6): 1989-1995.

Collins J et al. UEFA expert group statement on nutrition in elite football. Current evidence to inform practical recommendations and guide future research. British Journal of Sports Medicine 2021;55:416.

McDermott, B. P., S. A. Anderson, L. E. Armstrong, D. J. Casa, S. N. Cheuvront, L. Cooper, W. L. Kenney, F. G. O'Connor & W. O. Roberts (2017). National Athletic Trainers' Association Position Statement: Fluid Replacement for the Physically Active. J Athl Train 52(9): 877-895.

Rollo, I. et al (2021). Fluid Balance, Sweat Na(+) Losses, and Carbohydrate Intake of Elite Male Soccer Players in Response to Low and High Training Intensities in Cool and Hot Environments. Nutrients 13(2).

Thomas, D. T., K. A. Erdman and L. M. Burke (2016). "Position of the Academy of Nutrition and Dietetics, Dietitians of Canada, and the American College of Sports Medicine: Nutrition and Athletic Performance." J Acad Nutr Diet 116(3): 501-528.

#### Resources:

Hydration: https://www.gssiweb.org/en/sports-science-exchange/All/hydration-thermoregulation

Hydration: https://performancepartner.gatorade.com/

Online fluid loss calculator: https://www.gssiweb.org/toolbox/fluidLoss/calculator

# HYDRATION







~

シ

7

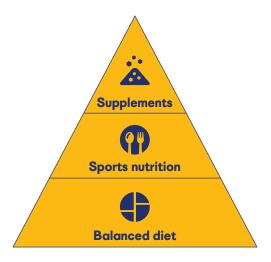
CHAPTER 7

JEFT

MATCH OFFICIAL



If you consume a healthy, varied and balanced diet (Chapter 2), there is often no need to consume dietary supplements. Your nutrition should be based around a 'food first' approach, with supplements used only when deemed necessary to support health and/or performance. In all cases, dietary supplements should be consumed to "supplement" a healthy balanced diet, never as a replacement. There are certain dietary supplements that may be beneficial to you as a female match official due to the supporting scientific evidence advocating a benefit to health and/or performance. This chapter aims to provide guidance on those dietary supplements which may provide benefits, and how they can be used safely. It is important to emphasise that the use of dietary supplements depends on individual needs and preferences, and use should always be guided by a qualified professional.



#### Safety and quality assurance

The nutrition supplement industry is not well regulated. This brings a number of risks that need to be mitigated. Quality assurance is essential to ensure safe supplement use. Therefore, decisions on dietary supplementation should be based on a careful analysis and guided by a qualified professional i.e., sports nutritionist, sports dietitian or a sports medical doctor.

There are thousands of supplements on the market, however only a handful are supported by scientific evidence. The decision to use a dietary supplement should align with the World Anti-Doping Association (WADA) code. It is your responsibility to ensure that you use supplements safely and minimise the risk of them containing prohibited substances.

There are a number of quality assurance programs available, including "Informed Sport" and "Kölner Liste". These organisations batch test samples provided



by manufacturers for the presence of WADA prohibited substances. If you are to use a supplement, it is recommended that the product manufacturer uses one of these quality assurance programs. However, whilst these programs provide considerable protection, they are not an absolute guarantee of supplement quality.



#### GSSI ©2022



#### Creatine

Creatine is an amino acid which is mainly located in your muscles as well as your brain. Supplementing the daily diet with creatine (creatine monohydrate) may be beneficial to female match officials because it can improve high intensity intermittent exercise performance. Creatine may also help to increase muscle strength and power in response to training. Interestingly, there is also emerging evidence that creatine may benefit cognitive function, an important consideration for match official performance. Foods such as fish and red meat contain creatine, but in small amounts. This is why specific intake protocols are recommended to achieve the quantities required to induce performance benefits.



# Cycling creatine supplementation


You may wish to 'cycle' creatine supplementation throughout the season. This is because it takes weeks for body creatine stores to return to baseline levels once stopping supplementation. If you do this, then you may wish to take creatine during specific stages of the season e.g., pre-season and congested fixture schedules. This figure shows how you could cycle creatine throughout the season.

# Consideration

A potential side effect of supplementing your diet with creatine is a slight increase in body mass due to increased water retention. However, this response is individual and may not be as evident in females compared to males.

#### Iron

Iron is an important mineral for all athletes, including female match officials. This is because iron has several important roles in the body including the transport and delivery of oxygen, energy production, cognitive function and immune function. This highlights why iron is critical for performance, and why an iron deficiency, which is not uncommon in female athletes, could potentially have detrimental impacts. The signs and symptoms of an iron deficiency are shown on the next page.



# Signs and symptoms of iron deficiency

As a female match official, you are at a greater risk of being iron deficient in comparison to the general population. This is because regular exercise can increase the likelihood of an iron deficiency. Around 35% of female athletes have an iron deficiency, versus around 5% of the general population. In 2013, FIFA carried out a blood analysis on 42 female World Cup referees and found that 47% had low iron levels.

# There are certain factors which can increase the likelihood of an iron deficiency:

- Female athletes, in particular those who regularly menstruate because blood losses are higher.
- Following a plant-based diet, because iron from plant-based foods is not absorbed as well by the body compared to animal-based foods.
- **Insufficient energy intake**, because iron intake is more likely to be insufficient to support the demands being placed on the body.

#### Preventing an iron deficiency

To **prevent** an iron deficiency, you should use a 'food first' approach to ensure that you are consuming sufficient amounts of iron in your diet. A nutritionist/ dietitian can advise you on this by carrying out a dietary assessment. Iron is poorly absorbed by the body, in particular from plant-based foods. Iron absorption (from foods or supplements) can be improved by optimising the timing of iron intake around certain foods. Consuming foods that contain vitamin C alongside iron-rich foods can enhance absorption. Calcium containing foods and caffeine can inhibit iron absorption, and therefore they should not be



#### DIETARY SUPPLEMENTS

consumed in close proximity to iron-rich foods (if your aim is to optimise iron absorption). In addition, to maximise absorption, iron-rich foods/supplements should be consumed either as far away from exercise as possible OR within 60 minutes following completion of morning exercise.

Vitamin C containing foods e.g., oranges, orange juice, peppers, kiwis, strawberries

Consuming iron-rich foods/supplement as far away from exercise as possible OR within 60 mins following completion of morning exercise Calcium containing foods e.g., milk, yogurt, cheese

Caffeine e.g., tea, coffee

# **Enhances iron absorption**

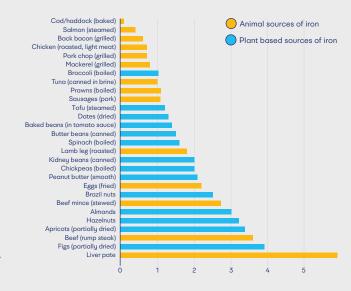
# Impairs iron absorption

(if consumed in close proximity)

#### Guidance

The recommended daily intake of iron is ~14-18 mg per day. This graph shows dietary sources of iron, and how much iron each source contains. If you are experiencing some of the signs and symptoms of an iron deficiency, then you should book an appointment with your Doctor/Sports Doctor to have your iron status assessed. Supplementation may be prescribed if a clinical deficiency is identified. However, dietary adjustments may be recommended first. If you are severely iron deficient, then the medical professional may prescribe you with a stronger supplement or in some rare cases an iron injection.

#### Iron (mg) per 100 grams 🕨



### Vitamin D

Vitamin D is important for maintaining many aspects of health which can impact on your performance as a match official, including bone health, muscle function and immune health. The main way that vitamin D is obtained is through sunlight exposure (~80-90%), with only ~10-20% obtained through your diet. Vitamin D deficiencies are common in both athletes and the general population, in particular during the winter months when sunlight exposure is reduced. In a study carried out by FIFA on female World Cup referees, they found that two-thirds had low vitamin D status.

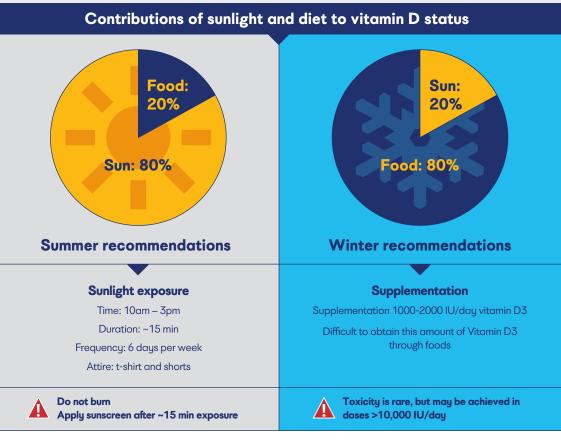




#### Guidance

To prevent a vitamin D deficiency, it is recommended to consume a vitamin D supplement containing 1000-2000 IU per day during the winter months (October to March). During

the summer months, a sensible amount of sunlight exposure, approximately 15 minutes per day to arms and legs, is sufficient to maintain vitamin D status.



#### **Protein powder**

Protein is important for adaptation to exercise demands, as well as recovery. The majority of your protein intake should come from food sources (see Chapter 2), however sometimes it can be difficult to meet the elevated daily protein requirements of female match officials, particularly when travelling. Protein powder is a convenient and simple way to increase the amount of protein that you consume in your diet to support your performance and recovery needs, if you struggle to meet the recommended daily amount through foods alone.



#### DIETARY SUPPLEMENTS

#### Guidance

Use protein powders that contain either whey or soy protein (look at the ingredients list), because both are considered 'complete' sources of protein. Protein powder can be used in a variety of ways including:

- Mixed with water or milk
- Added to foods e.g., porridge, pancakes, smoothies, yogurt
- Baking e.g., muffins, banana bread, mug cake

#### Calcium

Calcium is involved in many important processes in the body, for example muscle contraction and nerve functioning. Of relevance to athletes, including female match officials, calcium is very important for bone health. If you are not consuming sufficient calcium in your diet, then your body will start to release calcium from bones, which is harmful to bone health. Therefore it is important to include calcium

rich foods in your diet on a daily basis.

#### Guidance

The recommended daily intake of calcium is 700 mg, which you should be able to obtain through foods. If you do not currently meet this amount, then try to incorporate more calcium rich foods in your diet, for example by drinking a glass of milk alongside your breakfast, or having some yogurt after meals. You should ensure that your vitamin D intake/exposure is optimal because vitamin D aids the absorption of calcium from foods. The need to supplement your diet with calcium should only come after review of current dietary intake by a professional.

# Calcium content of foods



### Caffeine

For information on how to strategically use caffeine around performance, see Chapter 3. Caffeine can help to reduce feelings of fatigue, improve repeated sprint performance and improve cognitive function. Practice using caffeine around training sessions to find out what works best for you, prior to using it around matches. Please be aware of consuming too much caffeine. This can easily be done, especially when travelling if coffee is readily available in hotels.

44

Use 20-30 grams (which usually equates to 1 scoop, however, check the packet instructions) at a time. If you are combining protein powder with other high protein foods e.g., milk or yogurt, then you don't need to use as much protein powder.



### Safe supplement use

You are responsible for all of your dietary choices. Dietary supplements that are offered across the sports nutrition industry will continue to evolve. In an ever changing landscape, it is important that you make educated choices to safeguard your health and well-being. Manufacturers can use promotional materials to target athletes and encourage them to use a certain supplement. These may include appealing claims such as 'grow muscle', 'burn fat', 'increase energy', 'help you to lose weight' or 'stay healthy'. It is important to note that the scientific evidence to support these claims is often lacking. The product usually will not do what the claim states, and could be harmful to your health and performance.

Dietary supplementation should always be led by a qualified professional. It is encouraged to monitor the effectiveness of any dietary supplement program via tracking changes in either health or performance indicators. Finally, if you are to use a supplement around performance, you should aim to experiment with it during training to evaluate any potential negative side effects prior to implementing it during elite level matches.

#### Key references:

Burke, L. M. (2008). Caffeine and sports performance. Appl Physiol Nutr Metab 33(6): 1319-1334.

Collins J et al. UEFA expert group statement on nutrition in elite football. Current evidence to inform practical recommendations and guide future research. British Journal of Sports Medicine 2021;55:416.

Fogelholm, M. (1994). Vitamins, minerals and supplementation in soccer. J Sports Sci 12 Spec No: S23-27.

Manore, M. M. (2012). Dietary supplements for improving body composition and reducing body weight: where is the evidence? Int J Sport Nutr Exerc Metab 22(2): 139-154.

Maughan, R. J., L. M. Burke, J. Dvarak, D. E. Larson-Meyer, P. Peeling, S. M. Phillips, E. S. Rawson, N. P. Walsh, I. Garthe, H. Geyer, R. Meeusen, L. van Loon, S. M. Shirreffs, L. L. Spriet, M. Stuart, A. Vernec, K. Currell, V. M. Ali, R. G. M. Budgett, A. Ljungavist, M. Mountjou, Y. Pitsiladis, T. Soligard, U. Erdener & L. Engebretsen (2018). IOC Consensus Statement: Dietary Supplements and the High-Performance Athlete. Int J Sport Nutr Exerc Metob 28(2) 104-125.

#### Resources:

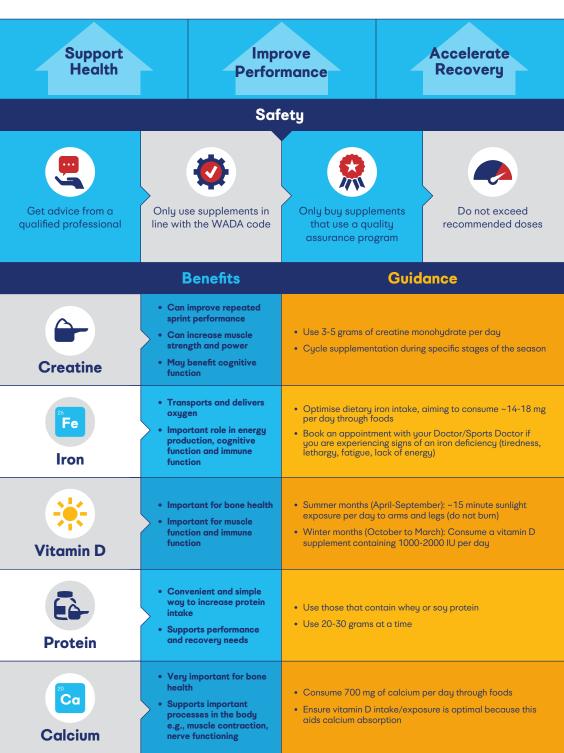
Dietary supplements: https://www.gssiweb.org/en/sports-science-exchange/All/supplements

World Anti-Doping Code: https://www.wada-ama.org/en/resources/world-anti-doping-program/world-anti-doping-code

AIS (Australian Institute of Sport) Sports Supplement Framework: https://www.ais.gov.au/nutrition/supplements



# DIETARY SUPPLEMENTS



# CHAPTER 8

• •

#### MENSTRUAL CYCLE

The menstrual cycle occurs in every female. However it is a topic that is often avoided amongst those in elite sport, despite the potential impact on health and performance. When talking about the 'menstrual cycle', it is important to emphasise that this is not just about the few days around your period, but about the whole cycle. In football little education is provided regarding the menstrual cycle. Typically, there is a large range in individual knowledge as well as comfort in discussing the topic. Therefore, the aim of this chapter is to provide information on the menstrual cycle and its relevance to you as a match official. Finally, we hope to encourage comfort in discussing the menstrual cycle to support the elite female match official network.

#### What is the menstrual cycle?

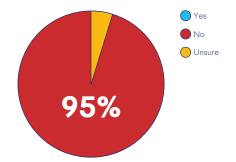
The menstrual cycle is the time between the first day the lining of the uterus during the latter part of the of your period, to the day before your next period. menstrual cycle. The average length of a menstrual cycle is 28 days, however it differs for everybody. As a guide, a "normal" cycle can range between 21 to 40 days.

## Females have approximately 480 periods during their life time.

The menstrual cycle is controlled by two fluctuating hormones, known as progesterone and oestrogen. Oestrogen repairs, thickens and maintains the lining of the uterus, and progesterone maintains

#### **Response when UEFA elite female officials were** asked the following question:

Have you been provided with any education on the menstrual cycle or hormonal contraceptives?



In the graph below, you can see what happens during the three main phases of the menstrual cycle:

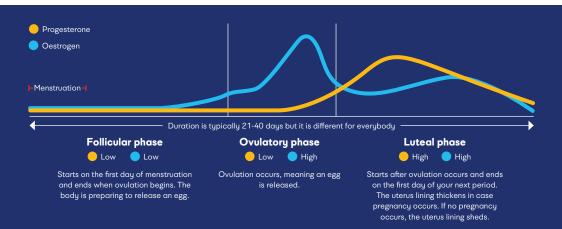


The follicular phase (beginning of the cycle)



The ovulatory phase (middle of the cycle)









### Menstrual cycle symptoms

The type and severity of symptoms experienced during the menstrual cycle largely varies between individuals, with some experiencing no symptoms and others experiencing many symptoms. Whilst symptoms can be experienced throughout your entire menstrual cycle (see below), the most likely time is in the days before your period starts due to the changes in your hormone levels which can cause physical and emotional changes. This is known as pre-menstrual syndrome (PMS). The symptoms usually improve once your period begins, and disappear a few days afterwards.

# Potential symptoms during different phases of the menstrual cycle

Follicular phase	Ovulatory phase	Days just before and during period
Alertness	Discomfort	Changes in appetite
Positivity	Breast tenderness	Mood swings
Increase in energy levels	Bloating	Irritability
Decrease in appetite	Cramps	Fatigue
Improved skin	Higher body temperature	Bloating
	Increased cervical mucus	Breast tenderness
	Pelvic or abdominal pain	Headaches
		Cramps
		Spotty skin
		Lower back pain
		Headaches

### Importance of menstrual cycle tracking

It is important to track your menstrual cycle for a variety of reasons. It can help you to notice any changes in your cycle e.g., in length or amount of bleeding, it can help you to become more in tune with symptoms that you experience and it can help you to better understand the connection between your cycle and other factors e.g., sleep, activity, energy, performance, recovery and mood. If you feel comfortable to, then you can share this information with your coach because this may help to inform your training. For example, if you notice that you always struggle to recover from high intensity sessions during a certain phase of your menstrual cycle, then you could begin to adapt your training or recovery time accordingly.

There are several ways that you can track your menstrual cycle including using phone based apps, using a diary/calendar, or simply by writing it down. It is important to note that you should track throughout your whole menstrual cycle, and not just the days that you are bleeding. As a minimum, you should keep note of:



#### Hormonal contraceptives

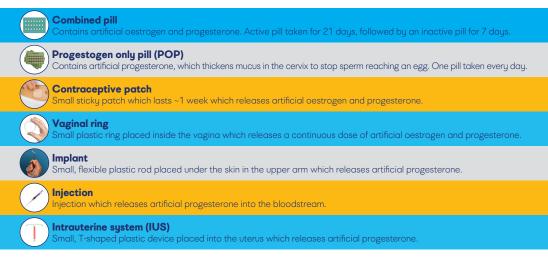
Contraception (birth control) comes in a range of preparations, brands and delivery methods. This section will cover hormonal contraceptives (as opposed to non-hormonal), which contain artificial hormones that influence the female reproductive system. There are many reasons why females may choose to use a hormonal contraceptive including preventing pregnancy, to manipulate their menstrual cycle or to prevent negative side effects of periods.



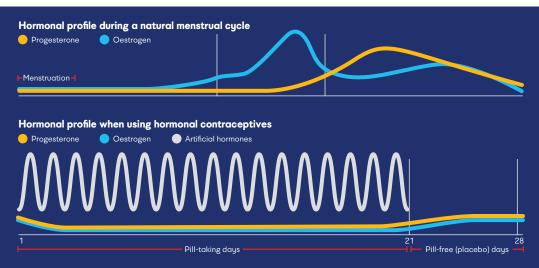
#### MENSTRUAL CYCLE

One of the most popular contraceptives is an oral contraceptive pill (combined pill) taken on a 28 day cycle, whereby an 'active' pill is taken for 21 days, followed by an 'inactive' pill or no pill for 7 days whereby bleeding then occurs. It is important to note that the bleeding experienced is not a 'natural' period, it is a result of the removal of the artificial hormones, and therefore it is known as a 'withdrawal bleed'. If the 'inactive' pills are skipped and 'active' pills are continuously taken in their place, then bleeding does not occur.

# Types of hormonal contraception



Oral contraceptives reduce the amount of natural oestrogen and progesterone produced by the body because they provide artificial hormones into the body. This results in a different hormonal profile to a 'natural' menstrual cycle. The effect of oral contraceptives on exercise performance differs between individuals and therefore should be monitored on an individual basis.





# Menstrual cycle irregularities

Irregularities in the menstrual cycle (e.g., change in length of cycle, bleeding amount etc) can occur for a variety of reasons including increased stress, using a hormonal contraceptive and the menopause. In exercising females, the menstrual cycle can become disrupted due an insufficient amount of energy being consumed relative to the amount of exercise that is being performed. This is known as 'low energy availability'. When the body does not have enough energy to fuel both exercise performance as well as the bodies daily life demands, it begins to shut off processes in the body that it does not view as "essential". One of these processes is the menstrual cycle.

This can cause a range of irregularities including anovulation (loss of ovulation), 'oligomenorrhea' which is defined as fewer than 6-8 periods per year, or 'amenorrhea' which is a complete loss of menstruation (i.e., bleeding). It is important to note that disruption to menstrual cycle as a result of low energy availability is only detectable in females that have a 'natural' menstrual cycle, and not in those that use hormonal contraceptives. Whilst low energy availability is one potential cause of menstrual cycle disruption, other factors can also be responsible. Therefore you are advised to see a Sports Doctor/Doctor if you experience changes in your menstrual cycle.

#### Warning signs of low energy availability







Increase in menstrual Reduced bleeding cycle length during period

Period stops completely

No ovulation

#### Heavy menstrual bleeding (HMB)

Heavy menstrual bleeding, which is also known as menorrhagia, is when bleeding during your period is particularly heavy or prolonged. If you experience HMB, then you may find that you pass large blood clots, have to change sanitary products frequently/ have to use two types of sanitary products, have periods that last >7 days, bleed through clothes and often feel tired.



Research suggests that around one third of exercising females experience HMB

Research shows that female athletes with HMB are almost 4x more likely to feel that their period negatively impacts their training and performance. HMB can also reduce well-being and confidence, and create concern in clothing choices (a factor that is often outside of your control). In addition, those that experience HMB are more likely to suffer from an iron deficiency. See Chapter 7 for information and advice on this.

Those with HMB often do not feel comfortable in discussing this with their coach or medical staff.

However, it is important to know that help can be sought to help you manage the impact of HMB on your well-being and performance.

#### Nutrition and the menstrual cycle

There is no need to change your diet depending on the phase of the menstrual cycle that you are in. Instead, you should focus on optimising your daily nutrition (Chapter 2), as well as your nutrition before, during and after exercise (Chapters 3-5).

General dietary considerations in relation to the menstrual cycle are shown below.

#### Dietary considerations



No evidence to suggest changing your diet depending on menstrual cycle phase. Instead, focus on optimising daily nutrition.



Regular menstruation = † risk of being iron deficient. Optimise iron intake in daily diet.



Low energy availability can lead to menstrual cycle disruption. Ensure daily energy intake matches daily energy demands.

#### MENSTRUAL CYCLE



#### Impact on performance

Every females experience of the menstrual cycle is different. Feelings and symptoms caused by the menstrual cycle, in particular during menstruation, can cause increased anxiety and distraction when officiating. This distraction may negatively impact the match experience of the official as well as their performance.

Research has investigated whether the phase of menstrual cycle and therefore the change in hormone levels has an impact on exercise performance. There is currently no strong evidence to suggest that exercise performance is affected in all females during specific phases of the menstrual cycle. Instead, you should assess your individual performance across different phases of your menstrual cycle to work out if there are time points at which you may be impacted. This is why it is recommended to track your menstrual cycle and your symptoms during the different menstrual cycle phases. As part of this, you could also track your responses during exercise, for example in relation to energy levels, recovery time, muscle soreness, readiness to train and performance levels (both physical and cognitive).

The menstrual cycle is a topic relevant for all elite female match officials. An ambition is to begin the discussion on the menstrual cycle to challenge social taboos. Through appropriate education, we hope to support female match officials with their health and well-being in relation to the menstrual cycle.

#### Key references:

Loucks, A. B. (2003). Introduction to menstrual disturbances in athletes. Med Sci Sports Exerc 35(9): 1551-1552.

McNulty KL, Elliott-Sale KJ, Dolan E, et al. The Effects of Menstrual Cycle Phase on Exercise Performance in Eumenorrheic Women: A Systematic Review and Meta-Analysis. Sports Med. 2020;50(10):1813-1827.

Elliott-Sale KJ, McNulty KL, Ansdell P, et al. The Effects of Oral Contraceptives on Exercise Performance in Women: A Systematic Review and Meta-analysis. Sports Med. 2020;50(10):1785-1812.

Moss, S. L., R. K. Randell, D. Burgess, S. Ridley, C. ÓCaireallóin, R. Allison & I. Rollo (2020). Assessment of energy availability and associated risk factors in professional female soccer players. European Journal of Sport Science: 1-27.

Randell, R. K., T. Clifford, B. Drust, S. L. Moss, V. B. Unnithan, M. B. A. De Ste Croix, N. Datson, D. Martin, H. Mayho, J. M. Carter & I. Rollo (2021). Physiological Characteristics of Female Soccer Players and Health and Performance Considerations: A Narrative Review. Sports Med 51(7): 1377-1399.

#### Resources:

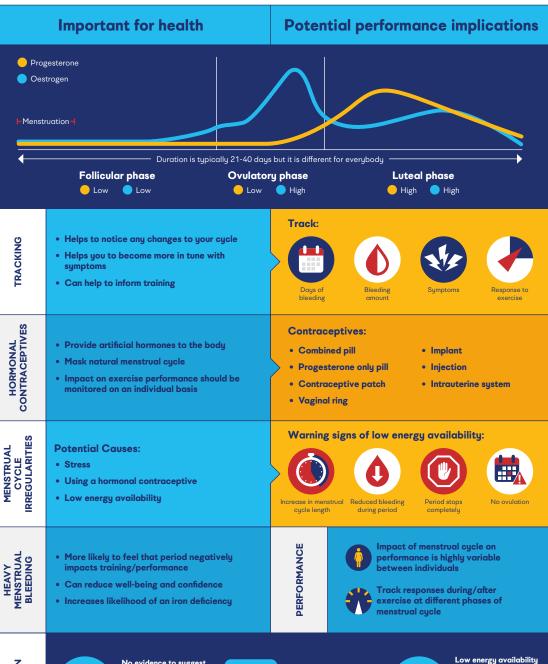
GSSI SSE #215: Practical approaches to nutrition for female athletes. https://www.gssiweb.org/en/sports-science-exchange/article/practical-approaches-to-nutritionfor-female-athletes

GSSI SSE #175: The female athlete – energy and nutrition issues. https://www.gssiweb.org/sports-science-exchange/article/the-female-athlete-energy-and-nutrition-issues

AIS: Female Performance & Health Initiative: https://www.ais.gov.au/fphi/female-athlete-resources



# MENSTRUAL CYCLE



NUTRITION

No evidence to suggest changing your diet depending on menstrual cycle phase. Instead, focus on optimising daily nutrition.



Regular menstruation = 1 risk of being iron deficient. Optimise iron intake in daily diet.



Low energy availability can lead to menstrual cycle disruption.

Ensure daily energy intake matches daily energy demands.

GSSI ©2022



# CHAPTER 9

REFEREE

7



Although the function of sleep is not fully understood, it is generally accepted to be one of your body's most important biological functions. Getting enough sleep is essential for your performance, learning and development as well as your physical and mental health. When you sleep, many processes take place including repairing and rebuilding muscle and consolidation of memories.


# Sleep

is a reversible behavioural state where an individual is perceptually disengaged from and unresponsive to the environment The importance of sleep is highlighted by understanding the consequences of inadequate sleep. On a day-today basis poor sleep can lead to mood disturbance, increased risk-taking behaviour and reductions in immune function. Sleep deprivation can also increase your susceptibility to weight gain due to poor nutrition choices. Therefore, your recent sleep history can have a big impact on your day time functioning.

From a match official perspective, poor sleep is associated with impaired decision making ability and cognitive function. Inadequate sleep may also result in reduced aerobic running performance and increased injury risk through uncoordinated movement.

The purpose of this chapter will be to outline the importance of sleep for match official performance. It is important to recognise barriers to good sleeping habits so that you can work towards meeting sleep recommendations. Strategies can be utilised to enhance your sleep quantity and quality but must be adapted to suit you as an individual.

# The consequences of high quality and quantity sleep versus poor quality and quantity sleep for match officials





# **Sleep Recommendations**

#### Sleep quantity

Individuals will vary in the quantity of sleep needed. The sleep recommendation for adults is 7-9 hours. However, your sleep requirements are likely to be higher due to the physical and cognitive demands of football refereeing. As an example, some elite athletes report between 10-12 hours of sleep per day.

Nevertheless, it is common for individuals to not meet sleep duration recommendations. Sleep disturbances can occur prior to and during important competitions as well as during normal training. Disturbed sleep during normal training may be a result of a poor routine. Football players who play in late kick-off matches have significant difficulties falling asleep afterwards. It is reasonable to assume this is the same in match officials. During competition, poor sleep can also be a consequence of excessive thinking, worrying and planning. Below you can see some common barriers to good sleep.

Restriction Not enough sleep	<b>Disturbance</b> Frequent waking	Hygiene Sleep pattern
Late night following evening or nighttime matches	Anxiety (alarm)	Inconsistent sleep and wake times
Early training sessions	New baby/family	Distractions e.g., internet, TV, tablet
Jet lag	Alcohol	Using phone before bed
Caffeine use too close to bedtime	Inappropriate hydration/fueling: nocturnal waking to use the bathroom, or waking	Frequent/late napping
Excessive thinking/worrying/planning	due to hunger	Different/uncomfortable bed/pillow
Poor sleep environment: lights/noise disturbance		

### Sleep timing

The timing of your sleep is important because humans should typically be awake during the day and asleep at night. Each individual is likely to have a biological preference to be more awake at night or the morning. This is called your "chronotype". At the extremes you can be categorised as either being a "night owl" (more active in the evening) or a "morning lark" (more active in the morning), however most people fall somewhere in between. Your chronotype can change across the lifespan with the peak in "night owls" occurring at 20 years of age.

The key for sleep timing is consistency in your wake and sleep times. Exposure to natural sun light upon waking helps to set your body's natural clock. The challenge is the variation in kick-off times which can disrupt your "normal" routine. Here the advice is to maintain your good sleep practices in the days prior to a match and attempt to compensate for any sleep lost the following day with a targeted nap.

# Napping

Napping may be beneficial for match officials who have to routinely wake up early for training/matches or life demands, or those experiencing sleep disturbances. Napping may also be used if a training session is scheduled in the afternoon or evening. Supplementing your sleep in the form of napping will likely have a positive influence on cognitive tasks following a night match where you have experienced some loss of sleep. As a guide, naps should be no more than 30 minutes in duration so that you don't fall into the deeper stages of sleep. Napping for too long or too close to your bedtime can also interfere with your regular sleep.



# Nutrition and sleep

No pills, vitamins or drinks can replace good sleep. From a nutrition perspective, consuming caffeine close to bedtime can hurt your sleep, so avoid coffee, tea, caffeinated soda/ pop and chocolate late in the day. Nicotine and alcohol will also interfere with your sleep. Follow rehydration and recovery guidelines after a match but avoid drinking large volumes of fluid before bed, which will cause you to wake during the night. Ingesting protein prior to sleep (Chapter 5) presents an opportunity to maximise your recovery after a match or when completing daily intensive training. Establishing a routine every night before you go to bed teaches your body the signals that it's time to sleep.

### Recommendations to achieve a good night's sleep



Establish a sleep and wake time and stick to it, coming as close as you can at weekends. A consistent sleep schedule will help sleep quantity and quality.



Make your room a sleep haven. Keep it cool, quiet and dark. If you need to, get eyeshades or blackout curtains. Let in bright light in the morning to signal your body to wake up.



Aim to make activities at night calming, especially following a match to counteract your already heightened alertness:

- Avoid your TV, computer and phone in the hour before you go to bed.
- Stick to quiet, calm activities. Try taking a bath or shower, or reading a book.



If worrying at night, try keeping a diary or to-do lists. By jotting notes down before you go to sleep, you may be less likely to stay awake.



Naps can help pick you up and make you work more efficiently, if you plan them right. Avoid napping for too long or too close to bedtime.

### **Monitoring sleep**

You can monitor you sleep by keeping a simple sleep diary in which information on bedtime, wake-up time, total sleep time, activities performed before going to bed and perceptions of sleep quality can be very useful. Many electronic devices such as smart rings, phone apps and watches now offer capabilities to monitor sleep quantity and quality. However, the quality of the results will vary between devices. Beyond the gold standard (polysomnography), actigraphy, which involves wearing of a wristwatch to detect movement during sleep is considered the next best method to monitor sleep.

The sleep practices of elite female match officials is unknown. Wearing actigraphy devices during competitions such as the Women's European Championships allows us to better understand sleep habits of elite female match officials. Improving our knowledge will allow us to provide personalised feedback and better tailor recommendations to the needs of match officials.

#### Key references:

Abbott, W., A. Brett, E. Cockburn & T. Clifford (2019). Presleep Casein Protein Ingestion: Acceleration of Functional Recovery in Professional Soccer Players. Int J Sports Physici Perform 14(3): 385-391.

Halson, S. L. (2014). Sleep in elite athletes and nutritional interventions to enhance sleep. Sports Med 44 Suppl 1: S13-23.

Nedelec, M., S. Halson, B. Delecroix, A. E. Abaidia, S. Ahmaidi & G. Dupont (2015). Sleep Hygiene and Recovery Strategies in Elite Soccer Players. Sports Med 45(11): 1547-1559.

Randell, R. K., R. Anderson, J. M. Carter & I. Rollo (2021). Self-reported current sleep behaviors of adult athletes from different competitive levels and sports. Sleep Sci 14(Spec 1): 1-7.

Trommelen, J., I. W. K. Kouw, A. M. Holwerda, T. Snijders, S. L. Halson, I. Rollo, L. B. Verdijk & L. J. C. van Loon (2018). Presleep dietary protein-derived amino acids are incorporated in myofibrillar protein during postexercise overnight recovery. Am J Physiol Endocrinol Metab 314(5): E457-E467.

#### Resources:

GSSI SSE #167: Sleep and Athletes. https://www.gssiweb.org/en/sports-science-exchange/Article/sse-167-sleep-and-athletes

The National Sleep Foundation has excellent resources including diaries for adults and teens, which can be helpful to gain insight into sleep habits: http://www.thensf.org/

The Centre for Sleep has an Athlete Sleep Screening Questionnaire which provides recommendations once you have filled it out: https://centreforsleep.com/educationand-awareness/athlete-sleep-screening-questionnaire/

57



# SLEEP





Consistent bed time and wake up time



**Establish routine** 



Go "screen free" ~1.5 hours before bedtime and silence phone



Avoid caffeine close to bed



Ensure dark comfortable room

# Napping

20-30 min



Avoid too close to bed

# CHAPTER 10





Travel is an integral requirement of your role as an elite match official. Officiating matches involves frequent domestic and international travel, which encompasses the time spent in transit between destinations, as well as overnight stays. Travel is an occasion to be enjoyed, due to the opportunity to meet new people and experience new cultures. However, travel often disturbs your normal routine and as such presents several challenges to achieving your daily nutrition goals. The aim of this chapter is to recognise the challenges posed by travel and provide strategies to help cope with the demands. The main objective is to protect your health when travelling.

### **Travel demands**

Data gathered by UEFA indicates that elite match officials spend on average 9 hours per week travelling between destinations. The mode of transport varies depending on the competition. For international travel, officials may drive to the airport, board the flight, then require a taxi or train to arrive at the final destination. Overnight stay are required for some matches, at hotels of varying quality.

# Match officials can spend up to 40% of nights throughout the year away from home.

When officiating matches in extreme environmental conditions, the cardiovascular, thermoregulatory, metabolic and perceptual strain is intensified. For example, heat exposure is a widely recognised risk, with increased sweat loss and dehydration presenting a threat to performance and health. Conversely, exposure to cold and high-altitude environments stimulates water loss through urine, increased respiratory water loss and reduced thirst, again increasing the risk of dehydration (Chapter 6). Unfortunately, congested competitive schedules mean that you often don't have the time to acclimatise to the conditions in which you must officiate.

The good news is that each step of travel presents an occasion where nutrition strategies can be utilised, to help support your health and performance independent of the destination.

#### The first step:

It is good to begin any travel in a good physical condition. Below, you can see some top tips for prior to travel, as well as some nutrition items to pack.

#### Prior to travel:

- Maintain your usual exercise and sleep routine prior to travel (Chapter 9)
- Avoid exotic or unfamiliar foods in the day beforehand
- Avoid excess intake of alcohol the evening prior to travel as this can affect your food choices
- Plan ahead to reduce stress
- Organise travel documentation and allow 'buffer' time to reduce stress when travelling

#### Nutrition items to take when travelling:





### **During travel**

During travel we advise that you follow your normal nutrition routine, as closely as possible. Make good choices and adjust your intake depending on your needs. Most travel involves sitting down. Depending on the duration of travel, your overall energy expenditure may be reduced significantly. This occurs more frequently during long haul travel, but even domestic commitments can result in hours sat down when you would usually be active. If this is the case, avoid large meals, instead choose "lighter" options e.g., salad based meals, and ensure you have fruit to snack on if hungry. This may be different if you are travelling the day before a match (i.e., MD-1) where you need to make sure your nutrition choices support your match preparation (Chapter 3).

During travel, begin the journey hydrated and monitor your hydration status during the journey (Chapter 6) so that you can adjust your fluid intake accordingly. Try to avoid drinking an excess of beverages such as coffee or alcohol that may interfere with your sleep on arrival to the destination. Choose other hot drink options if they are available such as mint or fruit flavoured teas. Your mouth is your first line of defence against infections, therefore you should avoid getting a dry mouth when in transit, especially if in a shared space. Sipping on fluids regularly and chewing on gum to stimulate saliva helps with this.

During air travel, move and stretch often. Compression socks are a good option for long haul flights and if flying back late after a match to help your recovery.

### **Gut health**

It is common to experience gastrointestinal (stomach) upset when travelling. In preparation for travel and during travel you may consider using probiotic yoghurts daily. Probiotic foods can help strengthen your gut health, reducing the risk of stomach upset and speeding up recovery should upset occur. If you do experience gastrointestinal upset, this can result in a loss of fluid and electrolytes. Therefore, sipping on a sports drink can help with recovery. You can also pack rehydration salt sachets, as a "just in case".

### Hygiene

It is important to maintain good hygiene standards during travel to reduce the risk of illnesses and infections. Below are some top tips to help with this.



#### International travel

Your physical performance is likely to be reduced following long-haul travel (>10-15 hours) across multiple time zones (>2–5). Jet lag results from the desynchronisation of your body clock, disrupting your sleep patterns and external day-night cues (Chapter 9). These changes are also associated with reduced mood and motivation and are likely to negatively impact your officiating performance for up to 72 hours following travel. The severity of jet lag is proportional to the number of time zones crossed and the cumulative sleep loss. Although this is less relevant for the Women's EURO 2022, it is important for your other international commitments.



#### TRAVEL

There are several strategies which can reduce the impact of jet lag (see below). The priority is to focus on improved sleeping behaviour and this should always be considered first. This is because daylight is the most powerful external regulator of your body clock.





#### Challenges

The nature of travel will mean that you are often subjected to timetables and schedules that are not ideal for your match preparation. Below we have identified some common challenges followed by some advice:

#### Match day -1 often requires travel that results in a late arrival to the destination. It can be a challenge to fuel properly on this day.

If your normal eating has been disturbed on MD-1 then do not to worry. On arrival to the destination aim to prioritise sleep. Consider a milk based drink prior to sleep. You should have opportunity to fuel sufficiently the next day prior to kick-off by following the guidance in Chapter 3.

# On match days, some games do not finish until late, pushing travel later.

On these occasions, prepare food that you can eat during travel after the match. Follow the recovery guidance in Chapter 5. It is important to note that after a match you should be allowed sufficient time to recover before being expected to perform again. If travel disturbs your sleep/wake times, then compensate for this by targeted naps (Chapter 9).

medical doctor

# Match day +1 schedules often involve an early departure from the hotel. This makes it difficult to meet recovery and daily nutrition goals.

On this occasion, plan and pack the day before travel. Instead of waking early to have breakfast, if available, pack/order a takeaway breakfast from the hotel. This can then be eaten during travel and at a time closer to your usual breakfast.

#### Key references:

Collins J et al. UEFA expert group statement on nutrition in elite football. Current evidence to inform practical recommendations and guide future research. British Journal of Sports Medicine 2021;55:416.

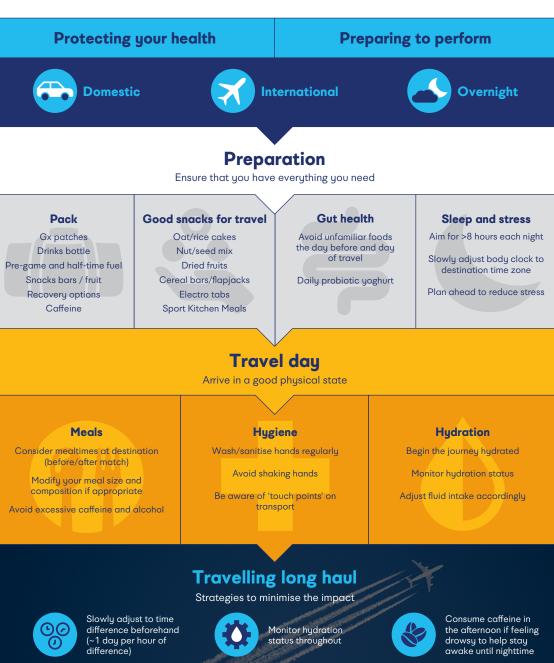
Halson, S. L., Burke, L. M., & Pearce, J. (2019). Nutrition for Travel: From Jet lag To Catering, International Journal of Sport Nutrition and Exercise Metabolism, 29(2), 228-235.

Reilly T, Waterhouse J, Burke LM, Alonso JM; International Association of Athletics Federations. Nutrition for travel [published correction appears in J Sports Sci. 2009 Apr;27(6):667]. J Sports Sci. 2007;25 Suppl 1:S125-S134.

Schwellnus, M. P., W. E. Derman, E. Jordaan, T. Page, M. I. Lambert, C. Readhead, C. Roberts, R. Kohler, R. Collins, S. Kara, M. I. Morris, O. Strauss & S. Webb (2012). Elite athletes travelling to international destinations >5 time zone differences from their home country have a 2-3-fold increased risk of illness. Br J Sports Med 46(11): 816-821.

# TRAVEL







Plan mealtimes during travel and consider food availability

Use compression socks during the flight

63

awake until nighttime Adjust watch and routine to local time

upon arrival

# About the authors



#### Caroline Tarnowski

Caroline is a Scientist for the GSSI international team, based in the UK. Caroline completed her Bachelor's degree in Sport and Exercise Science and Master's degree in Sports Nutrition, both at Loughborough University (UK). Throughout her degrees, Caroline completed research projects related to the topics of carbohydrate ingestion, fluid balance and sweat rates. Upon completion of her MSc, Caroline was employed as the Lead Nutritionist at the University of Birmingham where she worked with elite scholarship athletes. During this time, she also completed a research project investigating energy availability in female athletes, which is an area that Caroline is passionate about. Caroline's current role with GSSI involves sport nutrition support for Gatorade partners, as well as managing and supporting GSSI service engagements internationally.



#### Dr Ian Rollo

Dr Ian Rollo is a Principal Scientist at GSSI and head of GSSI International. He is a visiting research fellow at Loughborough University (UK). Ian earned his Bachelor's degree from Birmingham University in Sport and Exercise Science and Master's degree from Loughborough University in Exercise Physiology. In 2009, Ian received a PhD from Loughborough University under the supervision of Professor Clyde Williams, OBE. Ian is an accredited Practitioner on the Sport and Exercise Nutrition Register. His current role involves providing sports science and nutrition support for professional football clubs such as FC Barcelona and Manchester City FC. He continues to author publications in peer reviewed journals and deliver invited presentations globally.



### Prof. Werner Helsen

Werner Helsen is a Full-Professor Em. at the Faculty of Movement and Rehabilitation Sciences of the KU Leuven, Belgium. His research interests focus on talent identification and expert perception and performance in team sports, in particular football. He is a promoter of 12 PhD dissertations and has published over 150 publications in internationally reviewed scientific journals. From 1999 onwards, he has been appointed by FIFA and UEFA as a sports scientist and training expert for the match officials' physical performance training. In this respect, he was actively involved in 8 UEFA European Championships (2000-2004-2008-2012-2016-2020-2022-2024) and 3 FIFA World Cups (2002-2006-2010). As an international authority in his field, he is often invited to give a keynote or guest lecture at international conferences and coaching symposia.

The authors would like to thank and acknowledge the contribution of Nathalie Qaqaya. The elite female match official sports nutrition education programme would not have been possible without her insights and support.



This book and its content is copyright of the Gatorade Sports Science Institute. 2022. All rights reserved.

Caroline Tarnowski and Ian Rollo are employees of the Gatorade Sports Science Institute, a division of PepsiCo, Inc. The views expressed in this book are those of the authors and do not necessarily reflect the position or policy of PepsiCo, Inc.

# SPORTS NUTRITION

Dietary recommendations to support the health and performance of elite female match officials













